ARUP

Biodiversity Net Gain: Putting theory into practice

Zoe Webb Senior Consultant / Environment and Sustainability zoe.webb@arup.com





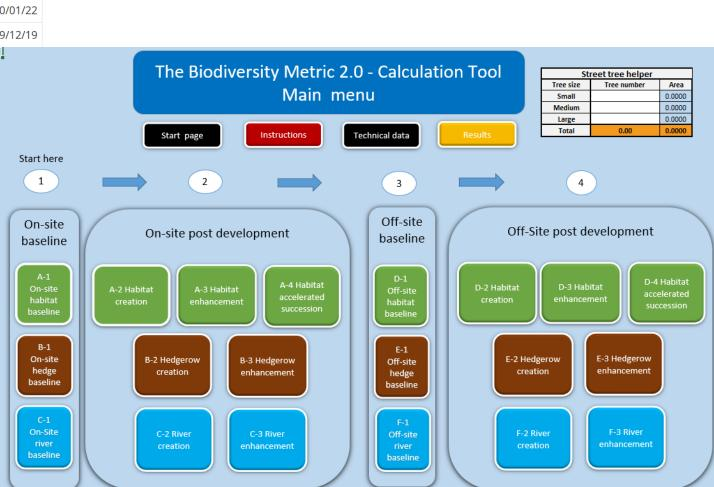
1. The DEFRA Metric

- 2. Supporting the standard
- 3. Case studies
- 4. Opportunities and challenges
- 5. Next steps

Biodiversity Net Gain: Putting theory into practice The DEFRA Metric

Downloads available for this record

File	Up	loaded
The Biodiversity Metric 2.0 - Intertidal Habitats - Beta Test, PDF, 1.2 MB		20/01/22
Biodiversity Metric 2.0: Technical Guidance for Intertidal Habitats, PDF, 1019.4 KB	202	20/01/22
Biodiversity Metric Connectivity Tool - Reference Habitat Folder - Beta Test (download with connectivity tool), ZIP, 9.5 MB	201	9/12/19
Biodiversity Metric Connectivity Tool Manual Installer - Beta Test, ZIP, 19.2 MB	20	
Biodiversity Metric Connectivity Tool Auto Installer - Beta Test, ZIP, 10.1 MB	20	
The Biodiversity Metric 2.0 Connectivity Tool Guidance - Beta Test, PDF, 796.6 KB	20	
The Biodiversity Metric 2.0 - Calculation Tool - Beta Test December 2019 Update, XLSM, 4.9 MB	20	Start
The Biodiversity Metric 2.0 - User Guide - Beta Test, PDF, 3.3 MB	20	
The Biodiversity Metric 2.0 - Technical Supplement - Beta Test, PDF, 2.2 MB	20	
The Biodiversity Metric 2.0 - Calculation Tool: User Guide - Beta Test, PDF, 1.2 MB	20	On



The DEFRA Metric

A-1	Site Habitat Base	eline]						
Condense / Show Columns Condense / Show Rows									
	Main Menu	Instructions							
	Habitats and areas			Habitat distinctiveness	Habitat condition	Ecological connectivity	Strategic significance	Suggested action to address	Ecological baseline
Ref	Broad Habitat	Habitat type	Area (hectares)	Distinctiveness	Condition	Ecological connectivity	Strategic significance	habitat losses	Total habitat units
1	Urban	Urban - Vacant/derelict land/ bareground	2.6273	Low	Poor	Low	Area/compensation not in local strategy/ no local strategy	Same distinctiveness or better habitat required	5.25
2	Woodland and forest	Woodland and forest - Other woodland; broadleaved	0.17358	Medium	Moderate	Medium	Area/compensation not in	Same broad habitat or a	1.53
3	Grassland	Grassland - Other neutral grassland	0.7274	Medium	Moderate	Medium	Area/compensation not in local strategy/ no local strategy	Same broad habitat or a higher distinctiveness habitat required	6.40
4	Urban	Urban - Amenity grassland	0.44556	Low	Poor	Medium	Area/compensation not in local strategy/ no local	Same distinctiveness or better habitat required	0.98
5	Sparsely vegetated land	Sparsely vegetated land - Ruderal/Ephemeral	0.05354	Low	Moderate	Medium	Area/compensation not in local strategy/ no local	Same distinctiveness or better habitat required	0.24
6	Sparsely vegetated land	Sparsely vegetated land - Ruderal/Ephemeral	0.02962	Low	Moderate	Medium	Area/compensation not in local strategy/ no local	Same distinctiveness or better habitat required	0.13
7	Urban	Urban - Street Tree	0.1356	Low	Moderate	Medium	Area/compensation not in local strategy/ no local strategy	Same distinctiveness or better habitat required	0.60
8	Urban	Urban - Developed land; sealed surface	0.9306	V.Low	N/A - Other	N/A	Area/compensation not in local strategy/ no local	Compensation Not Required	0.00
9	Intertidal sediment	Intertidal sediment - Littoral mud	0.007	High	Moderate	High	Location ecologically desirable but not in local strategy	Same habitat required	0.11
10									
11									
		Total site area ha	4.99					Total Site baseline	15.23

The DEFRA Metric

Condense / Show Columns (Condense / Shov	v Rows						
Main Menu Instructions								
	Post development/ post intervention habitats							
				Ecological	Strategic significance	Temporal	Difficulty	
Proposed habitat	Area (hectares)	Distinctiveness	Condition	Ecological connectivity	Strategic significance	Time to target condition/years	Difficulty of creation category	Habitat deliver
Urban - Developed land; sealed surface	4.5934	V.Low	N/A - Other	N/A	Area/compensation not in local strategy/ no local strategy	0	Low	0
Urban - Brown roof	0.1492	Medium	Good	Medium	Area/compensation not in local strategy/ no local strategy	10	Medium	o
Urban - Rain garden	0.097	Low	Good	Medium	Area/compensation not in local strategy/ no local strategy	1	Low	0
Urban - Amenity grassland	0.033	Low	Poor	Medium	Area/compensation not in local strategy/ no local strategy	1	Low	0
Urban - Introduced shrub	0.06	Low	Moderate	Medium	Area/compensation not in local strategy/ no local strategy	1	Low	0.
Grassland - Other neutral grassland	0.075	Medium	Moderate	Medium	Area/compensation not in local strategy/ no local strategy	10	Low	0.
Urban - Street Tree	0.3011	Low	Moderate	Medium	Area/compensation not in local strategy/ no local strategy	27	Low	0.
Rocky shore - Artificial features of littoral rock	0.007	low	Poor	High	Location ecologically desirable but not in local strategy	1	High	0.
Totals	5.01							2.

Biodiversity Net Gain: Putting theory into practice The DEFRA Metric

	-	
	Habitat units	15.23
On-site baseline	Hedgerow units	0.00
	River units	0.00
On-site post-intervention	Habitat units	2.84
(Including habitat retention, creation, enhancement &	Hedgerow units	0.00
succession)	River units	0.00
	Habitat units	0.00
Off-site baseline	Hedgerow units	0.00
	River units	0.00
Off-site post-intervention	Habitat units	0.00
On-site post-intervention	Hedgerow units	0.00
(Including habitat retention, creation, enhancement &	River units	0.00
Total net unit change	Habitat units	-12.39
i otal net unit change	Hedgerow units	0.00
(including all on-site & off-site habitat retention/creation)	River units	0.00
Total net % change	Habitat units	-81.35%
Ŭ	Hedgerow units	0.00%
(including all on-site & off-site habitat creation + retained habitats)	River units	0.00%

Supporting the standard

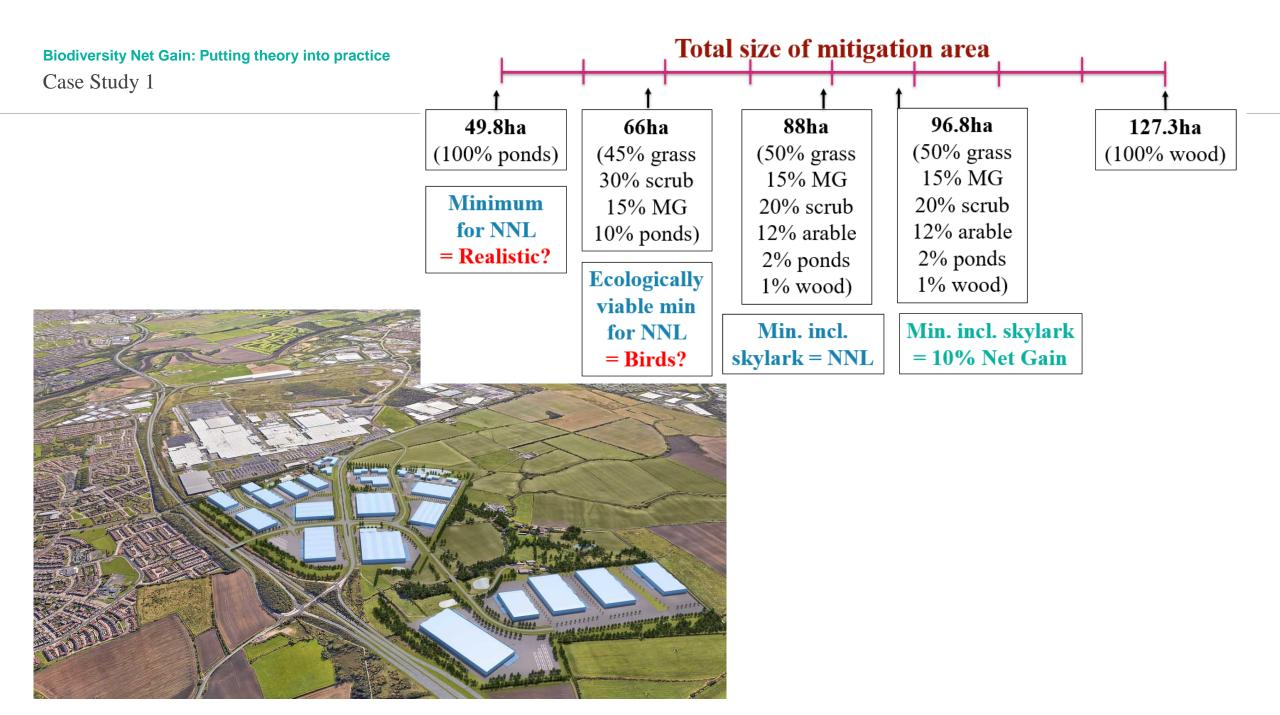
Apply the mitigation hierarchy

- Avoid losing biodiversity that cannot be offset
- Be inclusive and equitable
- Address risks
- Make a measurable Net Gain contribution
- Achieve the best outcomes for biodiversity
- Be additional
- Create a Net Gain legacy
- Optimise sustainability
- **O**. Be transparent

Biodiversity Net Gain

Good practice principles for development

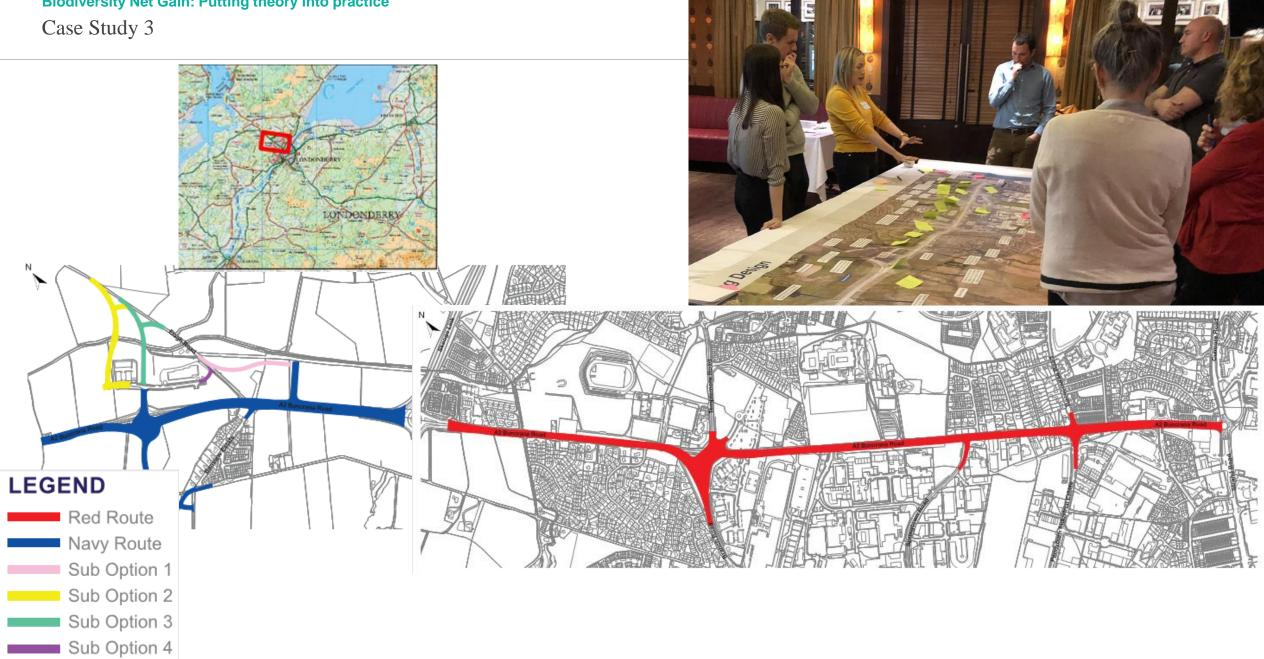












Biodiversity Net Gain: Putting theory into practice Opportunities and challenges

- o Innovation
- Masterplanning
 Local plans and strategies
- Manipulation
 Technical expertise
 Gaps/suitability





- 1. Further consultation and guidance
- 2. Application outside England
- 3. Feeding into broader environmental initiatives
 - Environmental net gain
 - Ecosystem services assessment
 - Nature based solutions



ARUP

Thank you

Zoe Webb Senior Consultant / Environment and Sustainability zoe.webb@arup.com

